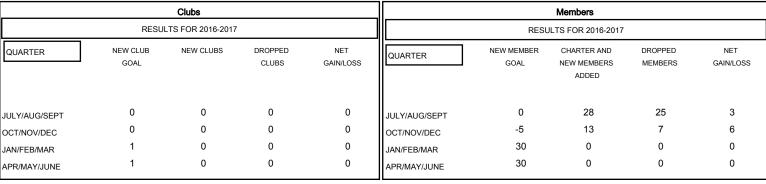


MONTHLY MEMBERSHIP PROGRESS REPORT

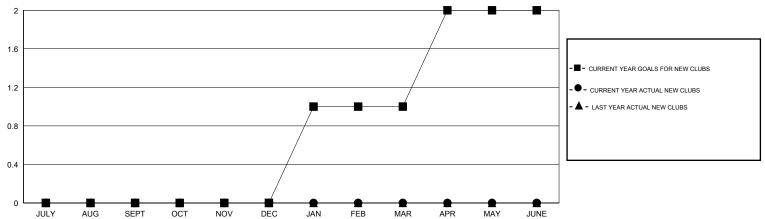
District 26 M2

Results as of: 10/31/2016

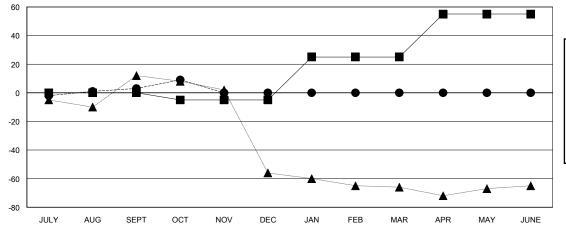
GMT: HAL GRIFFIN LOCATION MISSOURI GMT CA 1



GOALS AND ACTUAL NEW CLUBS CUMULATIVE



GOALS AND ACTUAL MEMBERS CUMULATIVE



-■-	CURRENT YEAR GOALS FOR NEW
MEMB	EDS.

- CURRENT YEAR ACTUAL MEMBERS

- ▲ - LAST YEAR ACTUAL MEMBERS

DROPPED CLUBS: 0	
DROPPED MEMBERS	
DECEASED	4
CLUB CANCELLED	0
OTHER	28
TOTAL	32

16 CLUBS OF 41 ADDED 1 OR MORE NEW MEMBERS	GENDER DISTRIBUTION MALE 1,054 (71.956 FEMALE 411 (28.05%)	,
CLICK HERE FOR HEALTH	FAMILY UNIT MEMBERS	328

CLICK HERE FOR HEALTH

ASSESSMENT DATA

FAMILY UNIT MEMBERS

HEAD OF HOUSEHOLD

NON-HEAD OF HOUSEHOLD

158

170